1	Evaluation of sea lamprey-associated mortality sources on a generalized lake sturgeon
2	population in the Great Lakes
3	
4	Norine E. Dobiesz <sup>1*</sup>
5	James R. Bence <sup>1</sup>
6	Trent Sutton <sup>2</sup>
7	Mark Ebener <sup>3</sup>
8	Thomas C. Pratt <sup>4</sup>
9	Lisa M. O'Connor <sup>4</sup>
10	Todd B. Steeves <sup>5</sup>
11	
12	<sup>1</sup> Quantitative Fisheries Center, Department of Fisheries and Wildlife, Michigan State University,
13	293 Farm Lane - Room 153, Giltner Hall, East Lansing, MI 48824 -1101, USA
14	(dobieszn@msu.edu, bence@msu.edu)
15	<sup>2</sup> University of Alaska Fairbanks, College of Fisheries and Ocean Sciences, Department of
16	Fisheries, 2150 Koyukuk Drive, Fairbanks, Alaska 99775, USA (tmsutton@alaska.edu)
17	<sup>3</sup> 4234 175 Business Spur, #250, Sault Sainte Marie, Michigan 49783 ( <u>tflwc@yahoo.com</u> )
18	<sup>4</sup> Great Lakes Laboratory for Fisheries and Aquatic Sciences, Fisheries and Oceans Canada, 1219
19	Queen St. E., Sault Ste. Marie, Ontario P6A 2E5, Canada (thomas.pratt@dfo-mpo.gc.ca,
20	lisa.oconnor@dfo-mpo.gc.ca)
21	<sup>5</sup> Sea Lamprey Control Centre, Fisheries and Oceans Canada, 1219 Queen Street East, Sault Ste.
22	Marie Ontario, P6A 2E5, Canada (mike.steeves@dfo-mpo.gc.ca)

# 24 \*Corresponding author

# 25 Abstract

26 Lake sturgeon populations in the Laurentian Great Lakes experience two age-specific 27 mortality sources influenced by the sea lamprey *Petromyzon marinus* control program: 28 lampricide (TFM) exposure-induced mortality on age-0 fish and sea lamprey predation on sub-29 adults (ages 7-24). We used a generic age-structured population model to show that although 30 lampricide-induced mortality on age-0 lake sturgeon can limit attainable population abundance, 31 sea lamprey predation on sub-adult lake sturgeon may have a greater influence. Under base 32 conditions, adult lake sturgeon populations increased by 5.7% in the absence of TFM toxicity if 33 there was no change in predation, whereas a 13% increase in predation removed this effect, 34 and a doubling of sea lamprey predation led to a 32% decrease in adult lake sturgeon. Our 35 estimates of lake sturgeon abundance were highly dependent on the values of life history and 36 mortality parameters but the relative impacts of ceasing TFM treatment and increasing predation were robust given a status quo level of predation. The status quo predation was 37 38 based on sea lamprey wounding on lake sturgeon, and improvements in this information would 39 help better define tradeoffs between the mortality sources for specific systems. Reduction or 40 elimination of TFM toxicity on larval lake sturgeon, while maintaining TFM toxicity on larval sea 41 lamprey, can promote lake sturgeon restoration and minimize negative impacts on other fish 42 community members. 43

- 44
- 45
- 46
- 47 Keywords: lake sturgeon, sea lamprey control, TFM toxicity, Laurentian Great Lakes

#### 49 Introduction

50 Lake sturgeon Acipenser fulvescens, once abundant in the Laurentian Great Lakes, became scarce by the 1920s primarily as a consequence of intense fishing pressure intended to 51 52 limit damage that fish caused to nets used to harvest more valuable species (Smith, 1968). 53 Other factors also contributed to lake sturgeon declines, which included poor water quality, 54 loss of spawning habitat, barriers to migration, and commercial exploitation (Auer, 1996; 55 Harkness and Dymond, 1961; Rochard et al., 1990; Smith, 1968). More recently, researchers 56 have implicated climate change and its related reductions in water levels and increases in water 57 temperature and egg predation by round goby *Neogobius melanostomus* (Bruch and Binkowski, 2002; Thomas and Haas, 2002) as factors inhibiting the recovery of lake sturgeon populations. 58 59 Sea lamprey *Petromyzon marinus* control efforts that have involved the application of the lampricide 3-trifluormethyl-4-nitrophenol (TFM) have also been identified as a factor 60 61 contributing to age-0 lake sturgeon mortality (Boogaard et al., 2003). As a result of these 62 stressors, lake sturgeon are listed as threatened in all of the states of the USA surrounding the 63 Laurentian Great Lakes (Birstein et al., 1997), threatened in the Canadian province of Ontario 64 (Great Lakes – Upper St. Lawrence River populations) under the Provincial Endangered Species Act, 2007, and vulnerable on the IUCN Red List (IUCN, 2011). 65

The lake sturgeon is a benthivore, valued for its historical role in the Great Lakes fish 66 community, as a key element in the culture of native peoples, and for its unique prehistoric 67 ancestry that attracts considerable public attention (Beck, 1995; Centre, 2015; Hayes and 68 69 Caroffino, 2012; Peterson et al., 2007). Lake sturgeon are found throughout the Great Lakes 70 basin (Baker, 1980; Hay-Chmielewski and Whelan, 1997; Priegel et al., 1974), including the St. 71 Marys River (Bauman et al., 2011), the St. Clair River and Lake St. Clair (Thomas and Haas, 2002) 72 and the Detroit River (Caswell et al., 2004; Roseman et al., 2011), and in inland waters 73 surrounding the lakes (Bruch et al., 2006; Noakes et al., 1999; Vecsei, 2011). The larger 74 tributaries support critical sturgeon spawning and age-0 rearing habitat, but also provide 75 spawning areas for invasive sea lamprey. Sea lamprey are fish parasites in the Great Lakes and seek hosts in the open waters following transformation from the larval life stage (Smith and 76 77 Tibbles, 1980). Sea lamprey parasitism often results in host mortality, although attack rates 78 have been shown to vary by body length (Swink, 2003). For lake sturgeon, survival following a

sea lamprey attack has also been found to vary with length, with smaller individuals generally
more susceptible to mortality (Patrick et al., 2009). Larger lake sturgeon have been found with
more than one sea lamprey wound indicating they can survive multiple attacks. However,
ultimate fitness may be reduced for individuals following multiple sea lamprey attacks
(Sepulveda et al., 2012).

84 One of the mandates of the binational Great Lakes Fishery Commission is to control sea 85 lamprey in the Great Lakes and reduce their impact on historically, commercially, and 86 ecologically important fishes such as lake trout Salvelinus namyacush (Gaden et al., 2008). The 87 primary method of controlling larval sea lamprey in rivers and streams is the application of TFM 88 or a combination of TFM and niclosamide (2', 5-dichloro-4'-nitrosalicylanilide) in three- to five-89 year cycles (Adair and Sullivan, 2009). Toxicity of TFM and efficacy of application varies widely 90 and can be influenced by pH, alkalinity, season, and stream flow (Bills et al., 2000; Bills et al., 91 2003; Boogaard et al., 2003; O'Connor et al., 2017; Scholefield et al., 2008), but has been 92 effective in reducing larval sea lamprey abundance and subsequent wounding caused by 93 parasitic sea lamprey (Morse et al., 2003; Schleen et al., 1998; Smith and Tibbles, 1980). 94 Lampricides, particularly TFM, have also been shown to increase mortality of other stream-95 dwelling species (Dawson et al., 2002; Lech, 1974; Maki et al., 1975), including age-0 lake 96 sturgeon (Bills et al., 2000; Boogaard et al., 2003; Johnson et al., 1999; O'Connor et al., 2017). 97 While toxicity of TFM to age-0 sturgeon appears to be lower than originally reported, toxicity is 98 still estimated to be high in high alkalinity tributaries (O'Connor et al., 2017). To limit some of 99 the negative impacts of TFM on age-0 sturgeon, the Sturgeon Treatment Protocol was 100 developed to minimize mortality of larval lake sturgeon by applying a lower dose of TFM and delaying the time of application until after August 1<sup>st</sup> when most of the lake sturgeons 101 102 exceeded 100mm in length, a size where TFM toxicity is highly reduced (Klar et al., 1999; 103 TOP:011.10A, 2012).

Lake sturgeon survival is impacted by sea lamprey directly through parasitism on subadults and through TFM toxicity on age-0 fish in tributaries during lampricide treatments. When sea lamprey treatments are delayed, either later in the season (Sturgeon Treatment Protocol) or by skipping a treatment cycle to minimize the negative impact on age-0 lake sturgeon, more parasitic sea lamprey may be produced, thereby increasing parasitism of fishes in the Great 109 Lakes (Christie and Goddard, 2003; Ebener et al., 2003; King, 1980; Larson et al., 2003; Stewart 110 et al., 2003). Although TFM has the potential to impact lake sturgeon abundance (Caroffino et 111 al., 2010b), it is possible this produces only a small percentage change in total survival from egg 112 to later life stages, given the already high natural mortality of lake sturgeon from egg to age-0. 113 As a result, increasing the abundance of lake sturgeon is a tradeoff between mortality impacts 114 on different age groups. In this case, it is critical to examine whether the application of TFM and 115 its associated mortality on age-0 lake sturgeon exceeds the losses caused by sea lamprey 116 parasitism on sub-adults and adults.

117 Sutton et al. (2003) and Velez-Espino and Koops (2009) used age-structured population 118 models to examine this tradeoff and concluded that reducing sub-adult and adult lake sturgeon 119 mortality improved long-term population viability more so than reducing mortality on younger 120 life stages. Since these studies were completed, new information has become available on TFM 121 toxicity to age-0 lake sturgeon and the vulnerability of older lake sturgeon to sea lamprey 122 parasitism (O'Connor et al., 2017; Patrick et al., 2009). Consequently, we updated the analyses 123 conducted by Sutton et al. (2003) to reexamine the effects of sea lamprey control efforts on 124 lake sturgeon equilibrium population abundances. The objectives of this study were to (1) 125 examine the effects of TFM-induced mortality on age-0 lake sturgeon on adult sturgeon 126 recruitment; (2) evaluate how changes in sea lamprey predation on sub-adult lake sturgeon 127 affects sturgeon abundance; and (3) determine which mortality sources have the greatest 128 influence on lake sturgeon population abundance. The model results will improve our 129 understanding of the factors impacting lake sturgeon population viability and help direct 130 conservation efforts to areas that will provide the best chance of recovery.

131

# 132 Methods

# 133 Age-structured Model

We used an age-structured model to represent a generalized population of lake sturgeon in the Great Lakes to compare the effects of TFM-induced mortality on age-0 fish and increased sea lamprey parasitism on sub-adult lake sturgeon (Table 1). We used existing lifehistory data from Sutton et al. (2003) and more recent estimates for several mortality sources
(Table 1). Age-0 lake sturgeon recruits were generated using a stock recruitment model that
employed information about reproductive potential (Sutton et al., 2003). We estimated total
abundance but only included females in reproductive calculations, assuming that a sufficient
number of males exist in the population and that they experience the same level of mortality as
females.

Because sources of mortality and conditional mortality rates varied by age, we divided the population into four life-stage categories: age-0, juveniles (ages 1-6), sub-adults (ages 7-24), and adults (ages 25+). The maximum age of a lake sturgeon was set to 100 years and the age of female maturity was 25 years. The model was constructed in R (R Development Core Team, 2010) and simulated 500 years to allow the population to reach equilibrium.

148 Numbers at age-1 and older life stages were projected using an exponential population149 function,

$$N_a = N_{a-1} * e^{-Z_{a-1}}, \tag{1}$$

where age *a* was 1 to 100 years and *Z* was the instantaneous total mortality rate based on the sum of the mortality sources from natural mortality (*M*), TFM-induced mortality (*Mt*), and sea lamprey predation (*Ms*) for each age group *a*:

154

$$Z_a = M_a + M t_a + M s_a \,. \tag{2}$$

Age-0 recruits experience different natural morality rates during the larval life stage (Caroffino 155 156 et al., 2010b), the subsequent age-0 juvenile life stage (Caroffino et al., 2010b), and the period 157 between winter and the following summer at age one (Crossman et al., 2009). We captured the 158 higher early mortality, by assuming an overall finite natural mortality rate for age-0 fish of 159 0.9998 (Caroffino et al., 2010a) and used the Sutton et al. (2003) instantaneous natural 160 mortality rate of 0.25 for juvenile lake sturgeon that had been estimated for Gulf sturgeon 161 Acipenser oxyrinchus desotoi (Pine et al., 2001). Sutton et al. (2003) assumed there was no 162 natural mortality on sub-adult or adult lake sturgeon. However, lake sturgeon are exposed to several other sources of mortality such as boat strikes (Hayes and Caroffino, 2012), parasitism 163 164 by silver lamprey Ichthyomyzon unicuspis, botulism poisoning (Clapp et al., 2011; Elliott et al.,

165 2005), tribal subsistence and state-licensed sport angler harvest in some areas, and incidental 166 capture in commercial fishing gear. Although these studies did not estimate natural mortality, 167 we assigned a small value of natural mortality to sub-adult and adult lake sturgeon ( $M_{a>6} = 0.01$ ) 168 to account for these sources of mortality.

169 When TFM is applied to a stream, age-0 lake sturgeon may experience an increase in 170 mortality. Lacking specific TFM-toxicity data, Sutton et al. (2003) allowed TFM-induced 171 mortality to vary between 0 and 100%. However, new research has estimated the mean TFM-172 induced mortality at 21% (O'Connor et al., 2017). Earlier research noted reduced mortality on 173 age-0 lake sturgeon once they exceeded 100 mm (Boogaard et al., 2003), while more recent 174 observations from the Muskegon River noted mortality impacts on lake sturgeon up to 220 mm 175 (Justin Chiotti, USFWS, August 2017, personal communication). Given the length-at-age 176 relationship we used, age-0 lake sturgeon reach a maximum size of 280 mm near the end of 177 their first year of life (Figure 1); thus, we applied the mean TFM toxicity to all age-0 fish, and assumed that individuals age-1 and older were not susceptible to TFM toxicity (i.e.,  $Mt_{a>0} = 0$ ) 178 179 (Boogaard et al., 2003).

180 Tributaries with larval sea lamprey are generally treated on a three- to five-year cycle 181 (Sullivan et al., 2016). Because we did not model a specific stream, we accounted for an average 182 treatment frequency of every four years. Rather than model pulses of TFM morality we applied 183 a constant instantaneous TFM-induced rate, which we calculated by multiplying the conditional 184 TFM-induced mortality rate by 0.25 before converting it to an instantaneous rate.

Given the length-at-age relationship we used, lake sturgeons exceed 40 cm in length by age 4 and become vulnerable to sea lamprey parasitism (Figure 1). Sea lamprey wounding rates (Rutter and Bence, 2003) and the probability of surviving an attack (Patrick et al., 2009) varied with lake sturgeon length. We used a relationship between average wounding rate and the probability of surviving an attack (Bence et al., 2003) to estimate an instantaneous predation mortality for ages 4 and older:

191 
$$Ms_{a>4} = Wr * Ws_b * (1 - Ps_b)/Ps_{b'}$$
(3)

192 where Wr was the wounding rate (sum of A1, A2, and A3 wounds per fish; see Ebener et al. 193 (2003) on large fish (larger than 76 cm) and was set to 0.22 (Sutton et al. 2003). The parameter 194  $W_{s_b}$  was an estimate of the relative marking rate on smaller size classes, based on relative marking rates observed on the same size classes of lake trout. This scaled the wounding rate 195 196 for large fish to the smaller length bins b (Mark Ebener, unpublished data). Length bins were 197 40-57, 57.1-65, and 65.1-76 cm as in Patrick et al. (2009). The parameter  $W_{sh}$  per bin was 198 0.236, 0.579, and 0.816, respectively.  $Ps_b$  was the probability of surviving a sea lamprey attack 199 for length bin b (Patrick et al. 2009). Lake sturgeon that did not occur within one of the length 200 bins were assumed to suffer no mortality from sea lamprey predation.

201 In a tank experiment, Patrick et al. (2009) assessed lake sturgeon survival following a sea 202 lamprey attack by dividing lake sturgeon into three size classes. Their findings were somewhat 203 inconsistent between the two smallest size classes where survival in Class I was significantly 204 higher than survival in Class II. Patrick et al. (2009) acknowledged that these results were not 205 expected and that small sample sizes or small host-to-lamprey weight ratios could have 206 accounted for the higher mortality observed in Class II and higher survival in Class I. We believe 207 a more likely relationship would be for survival to increase with size as noted by Swink (2003) 208 for lake trout. Therefore, we created a linear relationship based on Patrick et al. (2009), such 209 that Ps<sub>b</sub> was 0.50, 0.74, and 0.84 per bin, respectively. Because age-0 individuals do not 210 experience sea lamprey predation,  $Ms_0 = 0$ .

Patrick et al. (2009) did not include estimates of survival for lake sturgeon between 76
and 95 cm, but fish between 95 and 150 cm had 100% survival following a sea lamprey attack.
Sepulveda et al. (2012) found that fish > 76 cm were able to rapidly restore red blood cells
following an attack but could not conclusively determine whether these fish could survive
multiple attacks. Based on these two studies, we assumed that all lake sturgeon > 76 cm did not
suffer mortality following a sea lamprey attack.

Length-at-age (cm) was estimated using the von Bertalanffy growth equation:

218 
$$L_a = L_{\infty} (1 - e^{-K(t - t_0)}), \qquad (4)$$

where  $L_{\infty} = 228.638$ , K = 0.023, and  $t_0 = -4.713$  (Harkness and Dymond, 1961). Using this relationship, lake sturgeon exceed 76 cm by age 13 while they are sub-adults.

221 Recruitment of age-0 fish (*R*) was generated using a Beverton-Holt stock-recruit 222 model (Quinn and Deriso, 1999):

$$R = \frac{\alpha S}{(1+\beta S)},$$
(5)

224 where parameters  $\alpha$  and  $\beta$  were derived from values used in Sutton et al. (2003), which in turn 225 were based on values from Pine et al. (2001). Our conventional parameterization differs from 226 that of Sutton (2003) but represents the same function. The initial re-parameterization led to  $\alpha$ = 1.25. This value was not plausible here because it implies that each unit of stock would 227 produce 1.25 recruits at low population density, and stock size was measured in terms of eggs. 228 229 Consequently, we set  $\alpha = 1.0$ , as the highest feasible value, and then adjusted  $\beta$  to be  $1.055 \times 10^{-1}$ <sup>7</sup> so that the equilibrium recruitment in the absence of TFM and sea lamprey mortality matched 230 231 those of Sutton et al. (2003) for our baseline life-history parameters. Equilibrium recruitment was calculated following Quinn and Deriso (1999) (see Table 7.4). Stock size was determined as: 232

233 
$$S = \sum_{a=25}^{100} pf * ps * F_a * N_a .$$
(6)

The proportion of the spawning population that was female in each year, *pf*, was set to 35%
(Auer, 1999). The proportion of those females that spawn each year, *ps*, was 20% (Sutton et al.,
2003). Fecundity for each age was based on length (Harkness and Dymond, 1961) as:

237

$$F_a = 3.76 * 10^{-3} * L_a^{3.59}. \tag{7}$$

We used the sum of lake sturgeon age 25+ at equilibrium as an indicator of population size given specific scenarios.

240

#### 241 Simulated Scenarios

The parameters as described above are from the Base Model. We ran a series of scenarios where we varied either TFM-induced mortality on age-0 individuals or sea lamprey-

induced mortality on sub-adults, and evaluated the results relative to those of the Base Model.
Because of uncertainty in some of the life-history or mortality values, we also ran scenarios
where we varied specific parameter values while holding all other values constant to examine
the impact of specific values on results, again relative to the Base Model.

To compare scenarios, we used the total abundance of age-25+ lake sturgeon at equilibrium. The absolute population abundance is, in part, driven by the asymptote of the stock-recruitment function, which was based on a different sturgeon species and further likely varied among lake sturgeon populations. Therefore, we used the relative change in abundance for each scenario compared to the Base Model as a basis for evaluating both tradeoffs between TFM and sea lamprey mortality, and sensitivity of results to the values of uncertain parameters.

254 Mortality rates due to TFM exposure vary widely between studies and streams. In 255 laboratory experiments, Boogaard et al. (2003) found TFM toxicity exceeded 50% mortality at 256 the minimum lethal concentration used for effective larval sea lamprey control. O'Connor et al. 257 (2017) tested age-0 lake sturgeon for TFM toxicity from a number of streams and found that 258 TFM-induced mortality ranged between 0 and 0.55. To explore the effects of higher and lower TFM toxicity, we set  $Mt_{a=0}$  to 0.12 which was observed in the Batchawana River, Ontario, having 259 260 the lowest alkalinity (25 mg CaCO3/L) and lower TFM toxicity and set  $Mt_{a=0}$  to 0.55 from the 261 Pigeon River, Michigan, which had the highest alkalinity (203 mg CaCO3/L) and TFM toxicity 262 examined by O'Connor et al. (2017). Streams may also be treated with a combination of TFM 263 and niclosamide to increase effectiveness of the lampricide. This combination produced higher toxicities on age-0 lake sturgeon (O'Connor et al. 2017). Nevertheless, we did not consider 264 265 higher TFM toxicity, assuming that this treatment would only be used in known lake sturgeon 266 streams when water chemistry was such as to limit toxicity. In the scenario where TFM toxicity 267 is lower than the Base Model, it mimics the possible positive effects of using the Sturgeon Treatment Protocol (Klar et al., 1999; TOP:011.10A, 2012). In these two scenarios, sea lamprey 268 269 predation on sub-adult lake sturgeon was held constant at the value used in the Base Model.

270 Sea lamprey predation on the fish community in the Great Lakes increases when TFM 271 concentrations are reduced or streams are untreated (Heinrich et al., 2003; Smith and Tibbles, 272 1980; Torblaa and Westman, 1980). It is difficult to predict how much sea lamprey predation would increase if fewer larval sea lamprey were killed in streams and allowed greater sea
lamprey production. We simulated different sea lamprey predation rates using a multiplier on
sea lamprey-induced mortality (*Ms*) such that predation rates increased by 1.1, 1.25, 1.5, 1.75,
and 2.0 relative to that of the Base Model where *Ms= 1.0*. We chose this range to represent
small to large increases in sea lamprey predation because the literature does not contain
specific estimates of how sea lamprey predation changes when TFM is not applied to streams.

279 Sea lamprey wounding rates on lake sturgeon are highly variable across the Great Lakes. 280 Examples of wounding rates on specific lake sturgeon populations include Lake Superior (0.003 281 to 0.03 marks/fish; Josh Scholoesser, USFWS, August 2017, personal communication), Lake 282 Michigan (0.052 marks/fish in open waters and 0.088 marks/fish in Green Bay; Rob Elliott, 283 USFWS, August 2017, personal communication), and Lake Huron (0.51 marks/fish in the 284 southern part of the lake and 0.48 in the Detroit River; Justin Chiotti, USFWS, August 2017, 285 personal communication). Some surveys regularly found no sea lamprey wounds on lake 286 sturgeon (Corey Jerome, Little River Band of Ottawa Indians, August 2017 and Troy Zorn, 287 Michigan Department of Natural Resources, August 2017, personal communications). Many of 288 these surveys did not record the length of the lake sturgeon or the types of sea lamprey marks, 289 thus making it difficult to estimate the actual wounding rate for fish < 76 cm. Nearly all of these 290 data came from surveys that did not target juvenile lake sturgeon. Because of the wide 291 variation in wounding rates across lakes, we chose to conduct a sensitivity analysis on a range 292 of sea lamprey wounding rates by setting Wr to 0.05 and 0.10. These alternate wounding rates 293 produced a range of actual sea lamprey predation rates based on Equation #3 (Table 2). The unusually high wounding rates in southern Lake Huron and the Detroit River, likely reflect the 294 295 high sea lamprey population in that area due to withholding TFM treatment to support native 296 fish restoration efforts and are unlikely representative of a generic lake sturgeon population 297 that we are emulating.

The probability of surviving a sea lamprey attack (Patrick et al. 2009) was reported with uncertainty that we did not include in the Base Model. To understand the potential effect of adding uncertainty to this relationship, we ran two sensitivity analyses on  $Ps_b$  by increasing  $Ps_b$ by 20% and decreasing  $Ps_b$  by 20% on our linear adjustment to the Patrick et al. (2009) data.

302 In the Base Model, we used a small natural mortality rate ( $M_{a>6} = 0.01$ ) for sub-adult and 303 adult lake sturgeon to represent a long-lived species with minimal mortality sources. We also 304 examined the general literature on how natural mortality relates to life history and 305 environment, and on this basis concluded that for older lake sturgeon natural mortality could 306 be higher; e.g., based on published approaches values in the range of 0.035 seem plausible 307 [(Srinath, 1998): 0.035, (Pauly, 1980): 0.048, (Hewitt and Hoenig, 2005): 0.042, (Jensen, 1996): 0.066)]. Hayes and Caroffino (2012) and Schueller and Hayes (2010) set instantaneous natural 308 309 mortality to 0.05 for sub-adult and adult lake sturgeon based on Baker (1980). Lake sturgeon 310 populations have been found to be particularly sensitive to the rate of adult mortality 311 (Schueller and Hayes, 2010; Velez-Espino and Koops, 2009), so we tested this sensitivity by setting the natural mortality rate on sub-adult and adult lake sturgeon to 0.05. 312

Juvenile lake sturgeon natural mortality had not been studied at the time of the Sutton et al. (2003) research. Sutton et al. (2003) used 0.25, borrowed from Gulf sturgeon (Pine et al., 2001), so we used this value in the Base Model to allow us to compare the new model to the Sutton model. More recent research has found that instantaneous natural mortality of juvenile lake sturgeon (ages 4-17) in Goulais Bay, Lake Superior was 0.14 (Pratt et al., 2014). We ran a simulation with this value for juvenile natural mortality, but otherwise the same as the Base Model to examine how this influenced results.

The length-at-age relationship used in the Base Model represented a generic lake sturgeon population used in the Sutton et al. (2003) model with average growth throughout the age ranges (Figure 1). Some lake sturgeon populations experience much quicker growth rates at earlier ages. Because several key parameters are length based, we explored the effect of higher early growth using a length-at-age relationship established for the Muskegon River, Michigan, lake sturgeon population (Harris et al., 2017).

Lake sturgeon population models have been found to be sensitive to several life-history parameters (Schueller and Hayes, 2010). We examined the influence of life-history parameters on the equilibrium population in four scenarios by varying particular parameters while leaving all others at the values used in the Base Model. Some observers have suggested that lake sturgeon could live significantly longer than 100 years, so we ran a scenario setting maximum

331 age to 150 years to mirror the oldest lake sturgeon caught in Wisconsin rivers. However, with 332 loss of habitat and degraded water quality, it is equally likely that lake sturgeon life expectancy 333 has declined, so we ran another scenario with the maximum age set to 80 years. In another 334 scenario, we examined how a reduction in female-age-at-maturity influenced the model by reducing it from 25 to 15 years (Bruch, 1999; Hay-Chmielewski and Whelan, 1997). Loss of 335 spawning habitat can reduce the frequency of lake sturgeon spawning (McDougall et al., 2014), 336 which we simulated by reducing ps to 0.1. Conversely, lake sturgeon habitat has been 337 improving in some areas around the Great Lakes due to restoration efforts (Bennion and 338 339 Manny, 2014; Hondorp et al., 2014; Roseman et al., 2011). To simulate possible improvements 340 in spawning related to improved habitat, we set the proportion of females spawning each year, 341 ps, to 0.3. To examine the sensitivity of the model to these changes, we compared the equilibrium abundance of all scenarios to the Base Model. 342

343

#### 344 Estimating increased parasitic sea lamprey when not treating a stream

Determining the impact of not treating a stream with lampricide is complex and includes the effects on multiple sea lamprey life stages and the effects across multiple streams in a lake. We used an existing stochastic operating model (MSE) that included data used for sea lamprey control efforts and a number of known uncertainties (Jones, 2009) to estimate the magnitude of increased density of larval lampreys in streams that are not treated with TFM. Typically, this model is used to determine which streams to treat with TFM given a control budget and other assumptions about a treatment regime, such as larval sea lamprey survival.

352 We used a newly added feature that stops TFM treatment on designated streams 353 (Jensen, 2017). While lake sturgeon are found in a number of streams, we investigated three 354 Lake Michigan tributaries considered to have increasing or stable lake sturgeon populations: 355 the Big Manistee, Menominee, and Muskegon rivers (Hayes and Caroffino, 2012). We 356 parameterized the MSE model using the sea lamprey control budget and calibration parameters 357 used in Dawson et al. (2016) and Jensen (2017). We ran this model treating all streams, then 358 removing each lake sturgeon stream from treatment, one at a time. Each simulation was run 359 300 times for 100 years, and we report the mean number of sea lamprey parasites in the lake

basin created during the last 10 years over all simulations when the model reaches equilibrium.

361 We also report the relative change in parasitic sea lamprey population size when one stream is

362 untreated compared to treating all streams as the sea lamprey multiplier.

363

### 364 Results

When compared to the Base Model, reducing the TFM-induced toxicity from 0.21 to 0.12 increased adult lake sturgeon abundance by 2.5% (Table 3). If TFM was not applied, there was no TFM-induced mortality on age-0 lake sturgeon and the equilibrium abundance was 5.7% higher than the Base Model (Table 3). In contrast, when TFM toxicity was higher ( $Mt_0$ =0.55), adult lake sturgeon abundance declined by 9.3% from the Base Model (Table 3).

In model simulations where TFM was not applied, there would be an expected increase in larval sea lamprey survival which could lead to increased parasitism on large lake sturgeon and other fish species in the Great Lakes. However, the extent of this increase in sea lamprey predation on lake sturgeon is unknown. When sea lamprey predation increased by 10%, adult lake sturgeon abundance increased by 1.2% over the Base Model. Further increases in sea lamprey predation of 25, 50, 75, and 100% (doubling) caused adult lake sturgeon abundance to decline by 5.2, 15.1, and 24.0%, and 32% respectively (Table 3).

377 The relationship between equilibrium lake sturgeon abundance and the sea lamprey 378 predation multiplier is approximately linear allowing us to estimate that an increase in sea 379 lamprey predation on older lake sturgeon of 13% is the breakeven point where the effects of 380 sea lamprey predation on sub-adult lake sturgeon have the same influence on equilibrium 381 abundance as TFM-induced mortality, at the Base Model level, on larval lake sturgeon (Figure 382 2). Thus, levels of sea lamprey predation greater than 13% will exceed the effect of TFM-383 induced mortality on larval lake sturgeon. When TFM toxicity is lower than the Base Model, the 384 breakeven point is 1.07 or 7% and when TFM toxicity is higher, the breakeven point is 1.35 385 (Figure 2).

386 The probability of surviving a sea lamprey attack and sea lamprey wounding rate are 387 used to determine the mortality caused by sea lamprey predation. In scenarios where these varied from the Base Model, they have a significant impact on the equilibrium abundance
estimated by the model. Increasing the probability of surviving an attack by 20% increased the
equilibrium abundance by 27.3%, while decreasing the probability of survival by 20% reduced
abundance by 31.8% (Table 3). Likewise, changing the wounding rate impacted the model
results as compared to the Base Model. A low wounding rate (*Wr*=0.05) increased equilibrium
abundance by 40%, while an intermediate wounding rate (*Wr*=0.10) increased abundance by
26.9% (Table 3).

395 We examined the breakeven level of sea lamprey predation across a range of wounding 396 rates and TFM toxicity levels (Figure 3). Lower wounding rates require higher levels of sea 397 lamprey predation to offset the impact of TMF toxicity on age-0 lake sturgeon regardless of 398 TFM toxicity level. This suggests that when wounding rates are lower, lake sturgeon abundance 399 may be increased by not applying TFM. Once wounding rates are higher than 0.10 marks/fish, 400 the breakeven point is approximately flat at each TFM toxicity level (Figure 3), indicating little 401 change in the breakeven point at higher wounding rates. Across all wounding rates, higher TFM 402 toxicity required higher levels of sea lamprey predation to breakeven.

403 There are a number of mortality and life-history parameters that are unknown or not 404 well-studied for Great Lakes lake sturgeon. Our model was sensitive to these parameters to a 405 varying extent (Table 4). Using lower juvenile mortality ( $M_{a=1-6} = 0.14$ ), increased equilibrium abundance of adult lake sturgeon compared to the Base Model by 132.2% while increasing sub-406 407 adult and adult natural mortality ( $M_{a>6}$ =0.05) caused the equilibrium abundance to decrease by 87.8% (Table 4). Varying the natural mortality rate for juveniles and for sub-adults and adults, 408 409 produced the largest changes in lake sturgeon abundance making these the most sensitive 410 parameters in the model (Table 4).

Varying other life-history parameters also changed the equilibrium adult lake sturgeon
abundance. Reducing the age of maturity from 25 to 15 years increased abundance by 20.0%
(Table 4). Increasing the maximum age from 100 to 150 years increased abundance by 36.7%,
whereas reducing the life expectancy to 80 years reduced abundance by 20.9 % (Table 4).
Increasing the proportion of females that spawn each year from 20 to 30% only increased the

416 population by 1.3%, while reducing the proportion of females that spawn to 10% caused
417 abundance to decline by 3.6% (Table 4).

Using an alternate length-at-age relationship impacts several other relationships in the model including fecundity, length-based wounding rates, and the probability of surviving a sea lamprey attack. When we applied a length-at-age relationship where individuals grew faster in early ages and reached an asymptote at an earlier age and smaller size, it had a large impact on lake sturgeon abundance, increasing adult abundance by 44.8% over the Base Model. This relative change in abundance was second only to the changes caused by altering juvenile and adult natural mortality (Table 4).

425 Although the model projections of absolute abundance were highly dependent on the 426 values of the life-history and mortality parameters, the estimated breakeven point was very 427 robust. All scenarios and parameter combinations produced a very similar breakeven point, 428 demonstrating that relatively small increases in sea lamprey predation (about 13%) on sub-429 adult lake sturgeon could reduce lake sturgeon abundance (Table 4). Thus, while life-history 430 parameters are critical to understanding lake sturgeon abundance, improving our understanding of predation mortality on sub-adult lake sturgeon as well as growth may be 431 432 more important in terms of evaluating how sea lamprey control impacts lake sturgeon populations. 433

## 434 Effect of increased survival of larval sea lamprey

435 The sea lamprey MSE model for Lake Michigan predicted that the parasitic sea lamprey population in the lake will increase when any one lake sturgeon stream is not treated with TFM. 436 437 The amount of this increase is based, in part, on the amount of larval habitat that drives stream productivity. Untreated streams with more larval habitat have the potential to produce larger 438 parasitic sea lamprey populations (Table 5). Subtracting the estimated number of parasitic sea 439 440 lamprey when all streams are potentially treated results in a 2.1 sea lamprey multiplier when 441 the Menominee River is not treated and a 22.6 and 32.8 sea lamprey multiplier when the Big Manistee and Muskegon rivers, respectively, are not treated (Table 5). While the sea lamprey 442 443 multiplier for Menominee River is within the range of sea lamprey multipliers we used in our 444 model, the multipliers for the Big Manistee River and the Muskegon River are more than 10

times higher than our upper sea lamprey multiplier value of 2.0, suggesting substantially higher

impacts on lake sturgeon abundance and the fish community resulting from increased sea

447 lamprey predation.

448

#### 449 **Discussion**

Reducing mortality on a species undergoing restoration efforts enhances the chance of 450 establishing a self-sustaining population. When reduction in mortality at one life stage can lead 451 452 to an increase in mortality in another, however, the outcome is less clear. In this study we 453 evaluated the tradeoff between TFM toxicity on age-0 lake sturgeon and sea lamprey predation 454 on sub-adult sturgeon. We found that the effects of eliminating TFM toxicity could outweigh 455 the effects of increased predation mortality in some situations, but this required either low 456 levels of sea lamprey mortality initially or a small increase in predation mortality when TFM 457 treatment was eliminated, or both. For example, with our baseline TFM toxicity and sea lamprey wounding rate, removing TFM toxicity can be balanced by a 13% increase in sea 458 459 lamprey predation mortality. When the sea lamprey wounding rate was reduced to 0.01, it required a four-fold increase in sea lamprey predation for the gains in age-0 lake sturgeon 460 461 survival to be offset by sea lamprey predation later in life (Figure 3). In our simulations, all 462 scenarios led to sustainable populations of lake sturgeon. This reflects, in part, our choice of stock-recruitment parameters, and in particular the  $\alpha$  parameter of the Beverton-Holt function. 463 If this parameter is standardized following Myers et al. (1999), it is not particularly high relative 464 to other species of fish. This, however, reflects the life history of lake sturgeon and the slope 465 parameter is as high as is feasible as it implies near 100% survival to the larval stage of eggs at 466 low lake sturgeon densities. Under real-world conditions, this high value may more reflect the 467 468 potential for reduced larval mortality when abundance is low, rather than 100% egg survival. 469 Regardless, it is worth considering what the consequences would be if the recruitment 470 productivity were so low that extinction might occur. Given that in our scenarios equilibrium 471 recruitment was roughly constant, our results for relative equilibrium abundance translate to 472 the approximate relative values of the Beverton-Holt stock recruitment parameter required to

avoid extinction. Thus, our results for equilibrium abundance also provide a guide on therelative risk of abundance.

475 Natural mortality on early life stages of lake sturgeon varies. Although natural mortality 476 declines after the egg and larval stages, overall mortality on age-0 individuals is extremely high, 477 exceeding 99% mortality (Caroffino et al., 2010a). Year-class strength is determined by climatic 478 and hydrological conditions during the early life stages (Nilo et al., 1997). Pollock et al. (2015) 479 summarized research conducted over more than 80 years that demonstrated how larval lake 480 sturgeon survival is impacted by multiple factors including predation, maternal effects, 481 spawning time, and within-river habitat variations. Thus, age-0 lake sturgeon face enormous 482 challenges to their survival. Even with a life-history strategy that favors high fecundity and 483 abundant offspring (Beamesderfer and Farr, 1997; Peterson et al., 2007), few individuals 484 survive to age-1 even without the added mortality from TFM-induced toxicity. Research 485 focusing on reducing early life stage mortality, particularly at the egg and larval stages, could 486 allow more individuals to survive beyond the age and size where they are most vulnerable to 487 TFM toxicity.

Early studies of TFM-induced toxicity on age-0 lake sturgeon predicted higher levels of 488 toxicity (Bills et al., 2000; Boogaard et al., 2003; O'Connor et al., 2017). To reduce the impact of 489 490 this toxicity on age-0 lake sturgeon, lower doses of TFM were used and treatment was delayed 491 until later in the season, but overall effectiveness of the lampricide was reduced (Hayes and 492 Caroffino, 2012). Subsequent studies on TFM toxicity were conducted by O'Connor et al. (2017) 493 and these researchers found that toxicity varied among and within streams and was highly 494 affected by alkalinity. Because of this variability, we used several values of TFM-induced toxicity 495 to elicit the impact on lake sturgeon abundance. In conditions where TFM- induced mortality 496 was eliminated, there is no added mortality source on age-0 fish over natural mortality. Thus, 497 our highest estimated abundance occurred when lake sturgeon are not exposed to TFM-498 induced mortality and there is no increase in sea lamprey predation on sub-adult lake sturgeon. 499 While this could occur in some streams, it is not likely to be the circumstance in all lake 500 sturgeon streams.

501 A more likely scenario involves a tradeoff. If TFM is applied to a stream, TFM-induced 502 mortality affects age-0 lake sturgeon but larval sea lamprey abundance will be reduced and 503 likely reduce sea lamprey predation on sub-adult lake sturgeon. Alternately, not applying TFM 504 to a stream reduces age-0 lake sturgeon mortality but increases survival of larval sea lamprey leading to increased sea lamprey predation on sub-adult lake sturgeon. Our model results 505 506 suggest that if TFM application was stopped in lake sturgeon streams to eliminate TFM-induced 507 mortality on age-0 lake sturgeon, there would only be a small increase in lake sturgeon 508 abundance and only if sea lamprey predation on sub-adults is constant and relatively low. 509 However, it is highly unlikely that sea lamprey predation would remain low if control of larval 510 sea lamprey was terminated in streams with known larval sea lamprey populations and habitat 511 capable of producing substantial numbers of parasites. Further, model results showed that only 512 a modest increase in sea lamprey predation is needed to offset the benefits of lowered 513 mortality on age-0 lake sturgeon.

514 We collected data from numerous surveys around the Great Lakes and found widely 515 varying sea lamprey wounding rates, from 0.0 – 0.5 marks/fish. Lake sturgeon length was not 516 always included in the survey data so we had little information on wounding rates of sub-adult 517 lake sturgeon. Instead, we allowed the wounding rate to vary from 0.01 to 0.22 marks/fish and 518 adjusted wounding rates from information on length-based wounding rates observed in lake 519 trout. We believe this range is representative of the actual wounding rates across most of the 520 Great Lakes and the analysis, which included a range of TFM toxicity, provides an interesting 521 tradeoff. At low wounding rates, sea lamprey predation on sub-adults must be high to offset 522 the effect of TFM toxicity on age-0 lake sturgeon. This implies that lake sturgeon abundance 523 could be increased in areas where lake sturgeon wounding rates are low and TFM is not 524 applied. This reduction in suppression of larval lamprey would increase sea lamprey predation 525 on all large-bodied fishes. Across the Great Lakes there are few places where wounding rates 526 on other species such as lake trout are trivial, and not treating with TFM and allowing the 527 escapement of large numbers of larval sea lamprey would have substantial adverse effects on 528 the fish community, even in places where lake sturgeon might benefit.

529 The influence of stopping lampricide treatment of streams on the number of surviving 530 larval sea lamprey and how they influence parasitic-phase sea lamprey abundance and predation is uncertain. Nevertheless, our simulations on changes in parasitic sea lamprey
abundance resulting from excluding one of three Lake Michigan lake sturgeon producing
streams from TFM treatment suggest that adult sea lamprey populations could increase
substantially from 2 to over 32 times the mean abundance typically found in the lake.

535 The exact effect of such an increase in sea lamprey abundance on predation mortality experienced by lake sturgeon is unknown, but it is reasonable to expect a proportional increase 536 537 equivalent to the rise in sea lamprey abundance. There is strong evidence that increases in sea 538 lamprey abundance have led to increases in both attacks and mortality experienced by other 539 prey fish such as lake trout and lake whitefish Coregonus clupeaformis, and to subsequent 540 declines in their abundance (Adams et al., 2003; Harvey et al., 2008; Larson et al., 2003; Pycha, 541 1980). In a comprehensive evaluation on Lake Ontario, integrated sea lamprey management, 542 which includes stream treatments with TFM, reduced the abundance of larval lampreys causing 543 a correlative reduction in lake trout wounding rates (Larson et al., 2003). When parasitic sea 544 lamprey feed on lake trout, Bence et al. (2003) estimated that 0.75 lake trout were killed per 545 feeding sea lamprey in Lake Michigan. With a very large increase in sea lamprey abundance it is 546 likely that the number of lake trout killed per sea lamprey would decrease due to compensatory 547 responses. Nevertheless, our simulations suggest an increase of 243,012 to 3,628,481 parasitic 548 sea lamprey could result if just one lake sturgeon stream were excluded from treatment, and 549 clearly this would lead to a large increase in numbers of lake trout killed.

550 The connection between sea lamprey abundance and mortality on a particular species is 551 complicated because of feedbacks between any changes in the fish community through the sea 552 lamprey functional response (Bence et al., 2003). For example, assuming a type-2 multi-species 553 functional response, as is widely used for sea lamprey, if an increase in sea lamprey abundance 554 led to a decrease in a preferred species abundance (such as lake trout) then one would expect 555 the predation rate on alternative prey (which would include lake sturgeon) to increase more 556 than in proportion to the increased sea lamprey abundance just because some attacks that 557 would have occurred on the preferred prey now occur on the alternate. The extent of this effect would be greater if the prey selectivity for an alternative prey increased when a 558 559 preferred prey declined (Bence et al., 2003). One would expect a given percentage increase in 560 sea lamprey to lead to less than that percentage increase in mortality only if indirect effects

561 (e.g., release from competition) led to some alternative prey to increase sufficiently to draw 562 away attacks from lake sturgeon. Regardless of uncertainty regarding how a specific fish species, like lake sturgeon, would be impacted, the aggregate fish production across the 563 564 community used by additional sea lamprey resulting from not treating lake sturgeon producing 565 streams would be substantial, as we showed in our simulations for Lake Michigan, consistent with the overall well-established adverse effects of sea lamprey on Great Lakes fish 566 567 communities (Bence et al., 2003; Larson et al., 2003; Stewart et al., 2003; Swink, 2003). Even 568 under circumstances where withholding TFM treatment may enhance lake sturgeon 569 abundance, there will always be a need to carefully consider the impact of increasing sea 570 lamprey predation on the lakewide fish community.

571 In addition to TFM, a number of control methods are used to limit larval sea lamprey 572 populations including trapping or blocking spawning phase sea lamprey in streams (Adair and 573 Sullivan, 2009). Models by Velez-Espino et al. (2008) showed that employing other larval sea 574 lamprey control methods could reduce the application of TFM by 20% without an impact on 575 lamprey abundance. Future research and new control techniques could alter or eliminate the 576 use of TFM in the integrated management program. One promising program could be used to 577 target the highest producing sea lamprey streams that also have high alkalinity, a combination 578 of factors that leads to the worst set of outcomes. In two such streams, fisheries managers have 579 attempted to remove the majority of age-0 lake sturgeon prior to TFM application, returning 580 the lake sturgeon to the river after TFM toxicity has dissipated, lessening any toxic effects on 581 the age-0 lake sturgeon (LRBOI, 2017). While this method appears promising, the economics of 582 the procedure need to be evaluated and further study is needed to understand the tradeoffs of 583 reduced age-0 survival due to removal versus TFM toxicity. Certainly, reducing mortality on all 584 lake sturgeon life stages provides the best chance of rehabilitating the species. This said, TFM application has long been part of the integrated sea lamprey management plan and the success 585 586 of this program is clear [e.g., Sullivan et al. (2016)]; therefore, eliminating TFM treatment on 587 large parts of any lake's streams would profoundly affect ongoing sea lamprey control efforts 588 given current capabilities for alternative control.

589 Lake sturgeon populations have been shown to be genetically diverse (Welsh et al., 590 2008) and possess varying life-history characteristics [e.g., age of maturity in Baker (1980) and Billard and Lecointre (2000)]. However, not all life-history parameters have been studied or
updated to reflect current lake sturgeon populations. We employed data from several studies
and used means for parameters when life-history values varied over a range to produce a
generic Great Lakes lake sturgeon population model and we reported relative change in
abundance to reflect trends rather than absolute change in abundance.

596 Our model predicted widely differing lake sturgeon abundances when life-history 597 parameters were changed. Although absolute abundance was not the focus of this study, these 598 results suggest that obtaining accurate information about key life-history parameters, such as 599 female age-at-maturity, maximum age, or adult natural mortality, is critical to the development 600 of realistic lake sturgeon population models. All of these parameters influence sub-adult and 601 adult lake sturgeon population dynamics and have a greater impact on abundance in a long-602 lived species population model than additional mortality (e.g., TFM-induced mortality) on age-0 603 fish with high natural mortality. Additionally, it will be critical to track changes in life-history 604 characteristics as restoration continues. Recent improvements in water quality, increased 605 quantity of habitat, and stocking programs successfully increased or re-established lake 606 sturgeon populations and could eventually alter life-history characteristics such as life 607 expectancy and fecundity (Peterson et al., 2007).

608 Future monitoring efforts should be directed towards improving estimates of sea 609 lamprey length-based wounding rates on lake sturgeon. We found two types of critical 610 information missing from a number of surveys -- lake sturgeon length and sea lamprey wound 611 type. Additionally, lake sturgeon are also parasitized by silver lamprey that produce small 612 wounds but these were not always clearly separated from the total number of wounds per fish. 613 Length is an important factor to create length-based wounding rates and a clear understanding 614 of the actual wound type is needed to separate old and new wounds. New surveys should be 615 developed to target juveniles and sub-adults to acquire the best estimates of wounding rates 616 on these size fish.

The lake sturgeon is a charismatic species, is culturally important to Great Lakes tribal communities, and has been the focus of considerable restoration efforts. For these reasons, the loss of any lake sturgeon is a serious concern. Sea lamprey predation poses a threat to sub620 adult lake sturgeon, while lampricide treatment of streams to reduce larval sea lamprey poses a 621 threat to age-0 lake sturgeon. We created a population model to examine the tradeoff of these 622 two sources of mortality on lake sturgeon equilibrium abundance. These results also provide insight on population viability given that the scenarios that led to higher abundance are also 623 scenarios that could avoid extinction at relatively low levels of lake sturgeon recruitment 624 625 productivity. Although further research is needed to quantify several lake sturgeon life-history variables and obtain better length-based sea lamprey wounding rates, our simulations of a 626 generic lake sturgeon population show that for a highly fecund and long-lived species, 627 628 minimizing sub-adult mortality sources improves adult recruitment under average conditions. 629 Under conditions of low sea lamprey wounding rates, not applying TFM may be the better option to improve lake sturgeon abundance but only at the expense of higher sea lamprey 630 predation rates on all large-bodied fish. Researching ways to eliminate TFM toxicity on larval 631 632 lake sturgeon should be the focus of both lake sturgeon restoration and sea lamprey control.

633

# 635 Acknowledgments

636 The research herein was funded by the Great Lakes Fishery Commission project entitled 637 "Relative effects of lampricide exposure versus sea lamprey predation on lake sturgeon 638 population viability in the Laurentian Great Lakes". This is manuscript 2017-xx of the 639 Quantitative Fisheries Center at Michigan State University. We wish to thank the following 640 individuals and agencies for supplying sea lamprey wounding data on lake sturgeon: Robert F 641 Elliott, U.S. Fish and Wildlife Service, Green Bay Fish and Wildlife Conservation Office; Justin A. 642 Chiotti, U.S. Fish and Wildlife Service, Alpena Fish and Wildlife Conservation Office; Joshua T. 643 Schloesser, U.S. Fish and Wildlife Service, Ashland Fish & Wildlife Conservation Office; Corey 644 Jerome, Little River Band of Ottawa Indians; Troy Zorn, Michigan Department of Natural 645 Resources; Todd C. Wills and Jan-Michael Hessenauer, Lake St. Clair Fisheries Research Station, 646 Michigan Department of Natural Resources.

647

648

# 650 **References**

- Adair, R.A., Sullivan, W.P., 2009. Standard operating procedures for application of lampricides in the
- 652 Great Lakes Fishery Commission integrated management of sea lamprey (Petromyzon marinus) control 653 program, Spec. Rep. SLC 92-001.4., U.S. Fish Wildl. Serv. Marquette Biological Stn.
- Adams, J.V., Bergstedt, R.A., Christie, G.C., Cuddy, D.W., Fodale, M.F., Heinrich, J.W., Jones, M.L.,
- McDonald, R.B., Mullett, K.M., Young, R.J., 2003. Assessing assessment: Can the expected effects of the
- 556 St. Marys River sea lamprey control strategy be detected? J Great Lakes Res 29, 717-727.
- Auer, N.A., 1996. Importance of habitat and migration to sturgeons with emphasis on lake sturgeon. Can
   J Fish Aquat Sci 53, 152-160.
- Auer, N.A., 1999. Population Characteristics and Movements of Lake Sturgeon in the Sturgeon River and
   Lake Superior. J Great Lakes Res 25, 282-293.
- 661 Baker, J.P., 1980. The distribution, ecology, and management of the lake sturgeon (Acipenser fulvescens 662 Rafinesque) in Michigan. Michigan Department of Natural Resources, Fisheries Division.
- 663 Bauman, J.M., Moerke, A., Greil, R., Gerig, B., Baker, E., Chiotti, J., 2011. Population status and
- 664 demographics of lake sturgeon (Acipenser fulvescens) in the St. Marys River, from 2000 to 2007. J Great 665 Lakes Res 37, 47-53.
- 666 Beamesderfer, R.C.P., Farr, R.A., 1997. Alternatives for the protection and restoration of sturgeons and
- their habitat. Environ Biol Fish 48, 407-417.
- Beck, D.R., 1995. Return to Namä'o Uskíwämît: The Importance of Sturgeon in Menominee Indian
  History. The Wisconsin Magazine of History, 32-48.
- 670 Bence, J.R., Bergstedt, R.A., Christie, G.C., Cochran, P.A., Ebener, M.P., Koonce, J.F., Rutter, M.A., Swink,
- W.D., 2003. Sea lamprey (Petromyzon marinus) parasite-host interactions in the Great Lakes. J Great
   Lakes Res 29, 253-282.
- 673 Bennion, D.H., Manny, B.A., 2014. A model to locate potential areas for lake sturgeon spawning habitat
- 674 construction in the St. Clair–Detroit River System. J Great Lakes Res 40, Supplement 2, 43-51.
- 675 Billard, R., Lecointre, G., 2000. Biology and conservation of sturgeon and paddlefish. Rev Fish Biol Fisher 676 10, 355-392.
- 677 Bills, T., Boogaard, M., Hanson, M., 2000. Toxicity of TFM and a combination of TFM/1% niclosamide to
- 678 early life stages of lake sturgeon (Acipenser fulvescens). Great Lakes Fishery Commission. Completion679 Report. Ann Arbor, Michigan.
- 680 Bills, T.D., Boogaard, M.A., Johnson, D.A., Brege, D.C., Scholefield, R.J., Wayne Westman, R., Stephens,
- 681 B.E., 2003. Development of a pH/Alkalinity Treatment Model for Applications of the Lampricide TFM to 682 Streams Tributary to the Great Lakes. J Great Lakes Res 29, Supplement 1, 510-520.
- 683 Birstein, V.J., Bemis, W.E., Waldman, J.R., 1997. The threatened status of acipenseriform species: a
- 684 summary, Sturgeon Biodiversity and Conservation. Springer, pp. 427-435.
- Boogaard, M.A., Bills, T.D., Johnson, D.A., 2003. Acute toxicity of TFM and a TFM/niclosamide mixture to
- 686 selected species of fish, including lake sturgeon (Acipenser fulvescens) and mudpuppies (Necturus
- 687 maculosus), in laboratory and field exposures. J Great Lakes Res 29, 529-541.
- 688 Bruch, R., 1999. Management of lake sturgeon on the Winnebago System-long term impacts of harvest 689 and regulations on population structure. Journal of Applied Ichthyology 15, 142-152.
- 690 Bruch, R.M., Binkowski, F.P., 2002. Spawning behavior of lake sturgeon (Acipenser fulvescens). Journal 691 of Applied Ichthyology 18, 570-579.
- Bruch, R.M., Miller, G., Hansen, M.J., 2006. Fecundity of Lake Sturgeon (Acipenser fulvescens,
- Rafinesque) in Lake Winnebago, Wisconsin, USA. Journal of Applied Ichthyology 22, 116-118.
- 694 Caroffino, D.C., Sutton, T.M., Elliott, R.F., Donofrio, M.C., 2010a. Early Life Stage Mortality Rates of Lake
- 595 Sturgeon in the Peshtigo River, Wisconsin. N Am J Fish Manage 30, 295-304.
- 696 Caroffino, D.C., Sutton, T.M., Elliott, R.F., Donofrio, M.C., 2010b. Predation on Early Life Stages of Lake
- 697 Sturgeon in the Peshtigo River, Wisconsin. T Am Fish Soc 139, 1846-1856.

- 698 Caswell, N., Peterson, D., Manny, B., Kennedy, G., 2004. Spawning by lake sturgeon (Acipenser
- 699 fulvescens) in the Detroit River. Journal of Applied Ichthyology 20, 1-6.
- 700 Centre, A.O.F.R., 2015. Protection through Knowledge Symposium.
- 701 Christie, G.C., Goddard, C.I., 2003. Sea Lamprey International Symposium (SLIS II): Advances in the
- Integrated Management of Sea Lamprey in the Great Lakes. J Great Lakes Res 29, Supplement 1, 1-14.
- Clapp, D., Elliott, R., Lenart, S., Claramunt, R., 2011. Inshore and benthivore fish communities. The state
- of Lake Michigan in, 12-01.
- Crossman, J.A., Forsythe, P.S., Baker, E.A., Scribner, K.T., 2009. Overwinter survival of stocked age-0 lake
   sturgeon. Journal of Applied Ichthyology 25, 516-521.
- 707 Dawson, H.A., Jones, M.L., Irwin, B.J., Johnson, N.S., Wagner, M.C., 2016. MANAGEMENT STRATEGY
- 708 EVALUATION OF PHEROMONE-BAITED TRAPPING TECHNIQUES TO IMPROVE MANAGEMENT OF
- 709 INVASIVE SEA LAMPREY. Natural resource modeling 29, 448-469.
- 710 Dawson, V.K., Schreier, T.M., Boogaard, M.A., Spanjers, N.J., Gingerich, W.H., 2002. Rapid loss of
- lampricide from catfish and rainbow trout following routine treatment. Journal of agricultural and food
   chemistry 50, 6780-6785.
- Ebener, M.P., Bence, J.R., Bergstedt, R.A., Mullett, K.M., 2003. Classifying sea lamprey marks on Great
- Lakes lake trout: observer agreement, evidence on healing times between classes, and
- recommendations for reporting of marking statistics. J Great Lakes Res 29, 283-296.
- Elliott, R., Clapp, D., Horns, W., 2005. Status and trends of lake sturgeon. The state of Lake Michigan in,
  08-02.
- 718 Gaden, M., Krueger, C., Goddard, C., Barnhart, G., 2008. A Joint Strategic Plan for Management of Great
- Lakes fisheries: A cooperative regime in a multi-jurisdictional setting. Aquat Ecosyst Health 11, 50-60.
- Harkness, W.J.K., Dymond, J.R., 1961. The lake sturgeon: the history of its fishery and problems of
- conservation. Fish & Wildlife Branch, Ontario Department of Lands and Forests.
- Harris, B.S., Ruetz, C.R., Wieten, A.C., Altenritter, M.E., Smith, K.M., 2017. Characteristics of lake
- sturgeon Acipenser fulvescens Rafinesque, 1817 in a tributary of Lake Michigan, USA: Status of the
- 724 Muskegon River population. Journal of Applied Ichthyology 33, 338-346.
- Harvey, C.J., Ebener, M.P., White, C.K., 2008. Spatial and Ontogenetic Variability of Sea Lamprey Diets in
- 726 Lake Superior. J Great Lakes Res 34, 434-449.
- Hay-Chmielewski, E.M., Whelan, G.E., 1997. Lake sturgeon rehabilitation strategy. State of Michigan
   Department of Natural Resources.
- 729 Hayes, D.B., Caroffino, D.C., 2012. Michigan's Lake Sturgeon rehabilitation strategy. Michigan
- 730 Department of Natural Resources, Fisheries Special Report 62.
- Heinrich, J.W., Mullett, K.M., Hansen, M.J., Adams, J.V., Klar, G.T., Johnson, D.A., Christie, G.C., Young,
- R.J., 2003. Sea lamprey abundance and management in Lake Superior, 1957 to 1999. J Great Lakes Res
  29, 566-583.
- Hewitt, D.A., Hoenig, J.M., 2005. Comparison of two approaches for estimating natural mortality based
   on longevity. Fishery Bulletin 103, 433-437.
- Hondorp, D.W., Roseman, E.F., Manny, B.A., 2014. An ecological basis for future fish habitat restoration
- range forts in the Huron-Erie Corridor. J Great Lakes Res 40, 23-30.
- 738 IUCN, 2011. IUCN Red List.
- Jensen, A.E., 2017. Modeling the Impacts of Barrier Removal on Great Lakes Sea Lamprey, Fisheries and
   Wildlife. Michigan State University, East Lansing, Michigan.
- Jensen, A.L., 1996. Beverton and Holt life history invariants result from optimal trade-off of reproduction
- 742 and survival. Can J Fish Aquat Sci 53, 820-822.
- Johnson, D.A., Weisser, J., Bills, T., 1999. Sensitivity of lake sturgeon(Acipenser fulvescens) to the
- 744 lampricide 3-trifluoromethyl-4-nitrophenol(TFM) in field and laboratory exposures. Technical Report,
- 745 Great Lakes Fishery Commission 62, 1-2.

- Jones, M.L., Brian J. Irwin, Gretchen J. A. Hansen, Heather A. Dawson, Andrew J. Treble, Weihai Liu,
- 747 Wenjing Dai and James R. Bence 2009. An Operating Model for the Integrated Pest Management of 748 Creat Lakes Sea Lamprove. The Open Fish Science Journal 2, 59, 72
- 748 Great Lakes Sea Lampreys. The Open Fish Science Journal 2, 59-73.
- King, E.L., 1980. Classification of Sea Lamprey (Petromyzon marinus) Attack Marks on Great Lakes Lake
   Trout (Salvelinus namaycush). Can J Fish Aquat Sci 37, 1989-2006.
- Klar, G.T., Schleen, L.P., Young, R., 1999. Integrated management of sea lampreys in the Great Lakes.
- 752 1996. Annual Report to the Great Lakes Fishery Commission, Ann Arbor, MI.
- Larson, G.L., Christie, G.C., Johnson, D.A., Koonce, J.F., Mullett, K.M., Sullivan, W.P., 2003. The history of
- sea lamprey control in Lake Ontario and updated estimates of suppression targets. J Great Lakes Res 29,637-654.
- Lech, J.J., 1974. Glucuronide formation in rainbow trout—effect of salicylamide on the acute toxicity,
- conjugation and excretion of 3-trifluoromethyl-4-nitrophenol. Biochemical pharmacology 23, 2403-2410.
- LRBOI, 2017. Annual Report of Lake Sturgeon Research and Reclamation Activities: 2016. Little River
   Band of Ottawa Indians. Report 2017-1, Manistee, MI.
- 761 Maki, A.W., Geissel, L., Johnson, H.E., 1975. Comparative toxicity of larval lampricide (TFM: 3-
- trifluoromethyl-4-nitrophenol) to selected benthic macroinvertebrates. Journal of the Fisheries Board ofCanada 32, 1455-1459.
- 764 McDougall, C., Anderson, W., Peake, S., 2014. Downstream Passage of Lake Sturgeon through a
- Hydroelectric Generating Station: Route Determination, Survival, and Fine-Scale Movements. N Am J
   Fish Manage 34, 546-558.
- 767 Morse, T.J., Ebener, M.P., Koon, E.M., Morkert, S.B., Johnson, D.A., Cuddy, D.W., Weisser, J.W., Mullett,
- K.M., Genovese, J.H., 2003. A case history of sea lamprey control in Lake Huron: 1979 to 1999. J Great
  Lakes Res 29, 599-614.
- Myers, R.A., Bowen, K.G., Barrowman, N.J., 1999. Maximum reproductive rate of fish at low population
   sizes. Can J Fish Aquat Sci 56, 2404-2419.
- Nilo, P., Dumont, P., Fortin, R., 1997. Climatic and hydrological determinants of year-class strength of St
- Lawrence River lake sturgeon (Acipenser fulvescens). Can J Fish Aquat Sci 54, 774-780.
- Noakes, D.L.G., Beamish, F.W.H., Rossiter, A., 1999. Conservation implications of behaviour and growth of the lake sturgeon, Acipenser fulvescens, in northern Ontario. Environ Biol Fish 55, 135-144.
- O'Connor, L.M., Pratt, T.C., Steeves, T.B., Stephens, B., Boogaard, M., Kaye, C., 2017. In situ assessment
   of lampricide toxicity to age-0 lake sturgeon. J Great Lakes Res 43, 189-198.
- Patrick, H.K., Sutton, T.M., Swink, W.D., 2009. Lethality of Sea Lamprey Parasitism on Lake Sturgeon. T
   Am Fish Soc 138, 1065-1075.
- 780 Pauly, D., 1980. On the interrelationships between natural mortality, growth parameters, and mean
- environmental temperature in 175 fish stocks. Journal du Conseil 39, 175-192.
- 782 Peterson, D.L., Vecsei, P., Jennings, C.A., 2007. Ecology and biology of the lake sturgeon: a synthesis of
- current knowledge of a threatened North American Acipenseridde. Rev Fish Biol Fisher 17, 59-76.
- Pine, W.E., Allen, M.S., Dreitz, V.J., 2001. Population viability of the gulf of Mexico sturgeon: Inferences
- from capture-recapture and age-structured models. T Am Fish Soc 130, 1164-1174.
- Pollock, M.S., Carr, M., Kreitals, N.M., Phillips, I.D., 2015. Review of a species in peril: what we do not
  know about lake sturgeon may kill them. Environmental Reviews 23, 30-43.
- Pratt, T.C., Gardner, W.M., Pearce, J., Greenwood, S., Chong, S.C., 2014. Identification of a robust Lake
- 789 Sturgeon (Acipenser fulvescens Rafinesque, 1917) population in Goulais Bay, Lake Superior. Journal of
- 790 Applied Ichthyology 30, 1328-1334.
- Priegel, G.R., Wirth, T.L., Threinen, C., Hickey, S., 1974. The lake sturgeon: its life history, ecology and
- 792 management. Wisconsin Dept. of Natural Resources.
- Pycha, R.L., 1980. Changes in mortality of lake trout (Salvelinus namaycush) in Michigan waters of Lake
- Superior in relation to sea lamprey (Petromyzon marinus) predation, 1968-78. Can J Fish Aquat Sci 37,
- 795 2063-2073.

- 796 Quinn, T.J., Deriso, R.B., 1999. Quantitative fish dynamics. Oxford University Press.
- 797 R Development Core Team, 2010. R: A Language and Environment for Statistical Computing. R
- 798 Foundation for Statistical Computing, Vienna, Austria.
- Rochard, E., Castelnaud, G., Lepage, M., 1990. Sturgeons (Pisces: Acipenseridae); threats and prospects.
  J Fish Biol 37, 123-132.
- Roseman, E., Manny, B., Boase, J., Child, M., Kennedy, G., Craig, J., Soper, K., Drouin, R., 2011. Lake
- sturgeon response to a spawning reef constructed in the Detroit River. Journal of Applied Ichthyology27, 66-76.
- Rutter, M.A., Bence, J.R., 2003. An improved method to estimate sea lamprey wounding rate on hosts
   with application to lake trout in Lake Huron. J Great Lakes Res 29, 320-331.
- Schleen, L.P., Young, R., Klar, G.T., 1998. Integrated management of sea lampreys in the Great Lakes
- 807 1997. Great Lakes Fishery Commission Annual Report.
- 808 Scholefield, R.J., Slaght, K.S., Stephens, B.E., 2008. Seasonal Variation in Sensitivity of Larval Sea
- Lampreys to the Lampricide 3-Trifluoromethyl-4-Nitrophenol. N Am J Fish Manage 28, 1609-1617.
- 810 Schueller, A.M., Hayes, D.B., 2010. Sensitivity of Lake Sturgeon Population Dynamics and Genetics to
- 811 Demographic Parameters. T Am Fish Soc 139, 521-534.
- 812 Sepulveda, M.S., Patrick, H.K., Sutton, T.M., 2012. A Single Sea Lamprey Attack Causes Acute Anemia and
- 813 Mortality in Lake Sturgeon. Journal of Aquatic Animal Health 24, 91-99.
- 814 Smith, B., Tibbles, J., 1980. Sea lamprey (Petromyzon marinus) in Lakes Huron, Michigan, and Superior:
- history of invasion and control, 1936-78. Can J Fish Aquat Sci 37, 1780-1801.
- 816 Smith, S.H., 1968. Species succession and fishery exploitation in the Great Lakes. Journal of the Fisheries
- 817 Board of Canada 25, 667-693.
- Srinath, M., 1998. Empirical relationships to estimate the instantaneous rate of natural mortality. Indian
  Journal of Fisheres 45, 7-11.
- 820 Stewart, T.J., Bence, J.R., Bergstedt, R.A., Ehener, M.P., Lupi, F., Rutter, M.A., 2003. Recommendations
- for assessing sea lamprey damages: Toward optimizing the control program in the Great Lakes. J Great
- 822 Lakes Res 29, 783-793.
- 823 Sullivan, P., Adair, R., Woldt, A., 2016. Sea lamprey control in the Great Lakes 2015, Annual report to the 824 Great Lakes Fishery Commission, Ann Arbor, MI, p. 110pp.
- 825 Sutton, T.M., Johnson, B.L., Bills, T.D., Kolar, C.S., 2003. PROJECT COMPLETION REPORT.
- 826 Swink, W.D., 2003. Host selection and lethality of attacks by sea lampreys (Petromyzon marinus) in
- 827 laboratory studies. J Great Lakes Res 29, 307-319.
- Thomas, M.V., Haas, R.C., 2002. Abundance, age structure, and spatial distribution of lake sturgeon,
- Acipenser fulvescens, in the St Clair System. Journal of Applied Ichthyology 18, 495-501.
- TOP:011.10A, 2012. Protocol for Application of Lampricides to Streams with Populations of Young-of-
- 831 Year Lake Sturgeon (Acipenser fulvescens), TOP:011.9A, U.S. Fish and Wildlife Service.
- 832 Torblaa, R.L., Westman, R.W., 1980. ECOLOGICAL IMPACTS OF LAMPRICIDE TREATMENTS ON SEA
- 833 LAMPREY (PETROMYZON-MARINUS) AMMOCOETES AND METAMORPHOSED INDIVIDUALS. Can J Fish
- 834 Aquat Sci 37, 1835-1850.
- 835 Vecsei, P.J., 2011. LIFE HISTORY AND POPULATION DYNAMICS OF LAKE STURGEON. University of
- 836 Georgia.
- Velez-Espino, L.A., Koops, M.A., 2009. Recovery Potential Assessment for Lake Sturgeon in Canadian
   Designatable Units. N Am J Fish Manage 29, 1065-1090.
- 839 Velez-Espino, L.A., McLaughlin, R.L., Pratt, T.C., 2008. Management inferences from a demographic
- analysis of sea lamprey (Petromyzon marinus) in the Laurentian Great Lakes. Can J Fish Aquat Sci 65,
- 841 227-244.
- 842 Welsh, A., Hill, T., Quinlan, H., Robinson, C., May, B., 2008. Genetic Assessment of Lake Sturgeon
- Population Structure in the Laurentian Great Lakes. N Am J Fish Manage 28, 572-591.
- 844

Table 1 – Description of symbols, their initial values, and their sources that were used in the age-structured lake sturgeon model.

Description	Symbol	Initial Value	Source
Numbers-at-age	Na		
Ages (years)	а	Juveniles : 1-6	Sutton et al. (2003)
		Sub-adults : 7-24	
		Adults: 25-100	
Total instantaneous mortality	Za		
Natural mortality	Ma	<i>M</i> <sub>0</sub> =0.9998	Caroffino et al. (2010a)
		<i>M</i> <sub>1-6</sub> =0.25	Sutton et al. (2003)
	• •	<i>M</i> <sub>7+</sub> =0.01	Assumed for this paper
TFM-induced toxicity	Mt <sub>a</sub>	Mt <sub>0</sub> =0.21	O'Connor et al. (2017)
Sea lamprey predation mortality	Ms <sub>a</sub>	Mt <sub>1+</sub> =0	
Beverton-Holt stock-recruitment	R		Derived from Sutton et
parameters	α	1.0	al. (2003) and Pine et al.
	а в	1.055*10 <sup>-7</sup>	(2001)
Stock size	S		
von Bertalanffy growth parameters	L.	228.638	Harkness and Dymond
for length-at-age $L_a$ (cm)	Ľ∞ K	0.023	(1961) as used in
	$t_0$	-4.713	Sutton et al. (2003)
Fecundity-at-age	F <sub>a</sub>	3.76*10-8*L <sub>a</sub> <sup>3.59</sup>	Harkness and Dymond
recurrency at age	l a	5.76 10 0 La	(1961) in Sutton et al.
			(2003)
Proportion mature females	pf	0.35	Auer (1999) in Sutton
			et al. (2003)
Proportion of females spawning	ps	0.20	Priegel and Wirth
each year			(1977); Auer (1999) in
Lake sturgeon length bins	b	40 – 57 cm	Sutton et al. (2003) Bin sizes used in Patrick
	D	57.1 - 65 cm	et al. (2009)
		65.1 - 76 cm	
Sea lamprey overall wounding rate	Wr	0.22	Sutton et al. 2003
Scaling factor to convert <i>Wr</i> to	WS <sub>b</sub>	$Ws_{40-57 \text{ cm}} = 0.263$	Ebener (unpublished
length (b) based wounding rate	•• JD	Ws <sub>57.1-65 cm</sub> =0.579	data)
5 ( , ) ) ) ) ) ) )		$Ws_{65.1-76 \text{ cm}} = 0.816$	,
Probability of surviving sea lamprey	Ps <sub>b</sub>	$Ps_{40-57 \text{ cm}} = 0.50$	Linear model based on
attack for length bin b	, 3 <sub>D</sub>	$Ps_{57.1-65 \text{ cm}} = 0.74$	Patrick et al. (2009)
		Ps <sub>65.1-76 cm</sub> =0.84	

Table 2: Calculated sea lamprey predation rates ( $Ms_b$ , Equation #3) for the Base Model and scenarios where either the overall wounding rate (Wr) or the probability of surviving a sea lamprey attack ( $Ps_b$ ) varied from the Base Model. Lake sturgeon that do not fall within the length bins (b) were assumed to suffer no mortality from sea lamprey predation.

Description of model parameters	Wr	b (cm)	Ws <sub>b</sub>	<b>P</b> s <sub>b</sub>	Ms <sub>b</sub>
Lower wounding rate	0.05	40-57	0.263	0.50	0.003
		57.1-65	0.579	0.74	0.002
		65.1-76	0.816	0.84	0.002
Intermediate Wounding rate	0.10	40-57	0.263	0.50	0.013
		57.1-65	0.579	0.74	0.010
		65.1-76	0.816	0.84	0.008
Base Model	0.22	40-57	0.263	0.50	0.058
		57.1-65	0.579	0.74	0.045
		65.1-76	0.816	0.84	0.034
Lower probability of surviving	0.22	40-57	0.263	0.40	0.087
a sea lamprey attack		57.1-65	0.579	0.59	0.089
		65.1-76	0.816	0.67	0.088
Higher probability of surviving	0.22	40-57	0.263	0.60	0.039
a sea lamprey attack		57.1-65	0.579	0.88	0.017
		65.1-76	0.816	1.00	0.000

Table 3: Relative change in equilibrium population size of adult lake sturgeon (age 25+) compared to the Base Model for scenarios where TFM toxicity ( $Mt_0$ ) and overall sea lamprey wounding rate (Wr) varied by scenario.

Parameters that varied from Base Model	TFM toxicity <i>Mt</i> o	Wr	Relative change from <i>Base Model</i>
No TFM and sea lamprey multiplier 1.00	0	0.22	5.7%
No TFM and sea lamprey multiplier 1.10	0	0.22	1.2%
No TFM and sea lamprey multiplier 1.25	0	0.22	-5.2%
No TFM and sea lamprey multiplier 1.50	0	0.22	-15.1%
No TFM and sea lamprey multiplier 1.75	0	0.22	-24.0%
No TFM and sea lamprey multiplier 2.00	0	0.22	-32.0%
Base Model	0.21	0.22	0.0%
Low TFM Toxicity	0.12	0.22	2.5%
High TFM Toxicity	0.55	0.22	-9.3%
20% lower probability of surviving attack	0.21	0.22	-31.8%
20% higher probability of surviving attack	0.21	0.22	27.3%
Lower wounding rate	0.21	0.05	40.0%
Intermediate wounding rate	0.21	0.10	26.9%

Table 4: Relative change in equilibrium population size of adult lake sturgeon (age 25+) compared to the Base Model where each analysis varied one life-history parameter and all other values were held constant at the Base Model value. The breakeven point indicated the level of sea lamprey predation on sub-adult lake sturgeon that results in the same equilibrium abundance as TFM-induced mortality on larval lake sturgeon.

Parameters that varied from Base Model	Relative change from <i>Base Model</i>	Breakeven level of sea lamprey predation
Maximum lake sturgeon age 80 years	-20.9%	1.13
Maximum lake sturgeon age 150 years	36.7%	1.13
Female maturity occurs at age 15	20.0%	1.13
Proportion of females spawning each year is 10%	-3.6%	1.13
Proportion of females spawning each year is 30%	1.3%	1.13
Juvenile natural mortality is 14%	132.2%	1.13
Adult natural mortality is 5%	-87.8%	1.13
Alternate growth curve from Muskegon River lake sturgeon population	44.8%	1.36

Table 5: Estimated mean number of sea lamprey parasites, from the MSE model (Jones, 2009), produced annually in Lake Michigan. Results are shown when all streams are potentially treatable and ranked for treatment, and when one stream, known to contain lake sturgeon (either the Menominne River, Big Manistee River, or Muskegon River) is not available for treatment. The sea lamprey multiplier is the relative change in the parasitic population when all streams are treated versus one stream left untreated. Larval habitat is shown as a measure of stream productivity and to highlight the reason for the large differences in estimated parasitic population size for among streams.

Streams available for TFM treatment	Larval habitat (m²)	Estimated mean number of parasites in lake	Sea lamprey multiplier
All streams	17,304,589	110,739	
All streams EXCEPT Menominee River	249,780	353,750	2.1
All streams EXCEPT Big Manistee River	1,600,132	2,616,471	22.6
All streams EXCEPT Muskegon River	2,667,427	3,739,220	32.8

# **List of Figures**

Figure 1 – Length-at-age of lake sturgeon used in the Base Model (black line) and the Muskegon River, Michigan (gray line). Dashed lines demarcate lengths at which mortality sources and the probability of survival from a sea lamprey attack change with text explaining what applies in a given length range.

Figure 2 – Breakeven point where the effect of sea lamprey predation on adult lake sturgeon on age 25+ equilibrium lake sturgeon population size matches the effect of TFM-induced toxicity on age-0 lake sturgeon on age 25+ equilibrium population size. The No TFM Applied line represents only the impact of sea lamprey predation on equilibrium population size across varying levels of the sea lamprey predation multiplier. The points represent the breakeven level of sea lamprey predation for varying degrees of TFM toxicity – Base Model  $Mt_o$ = 0.21 (open square), low TFM toxicity  $Mt_o$  = 0.12 (closed circle), and high TFM toxicity  $Mt_o$  = 0.55 (closed triangle).

Figure 3 – The effect of changing sea lamprey wounding rate, *Wr*, on the breakeven point for the sea lamprey predation multiplier, where the effects of sea lamprey predation on adult lake sturgeon and TFM-induced toxicity on age-0 lake sturgeon have equal effects of age 25+ lake sturgeon equilibrium abundance. Each line represents results for varying TFM toxicity levels: Base Model  $Mt_o$ = 0.21 (solid), low TFM toxicity  $Mt_o$  = 0.12 (dashes), and high TFM toxicity  $Mt_o$  = 0.55 (dots).

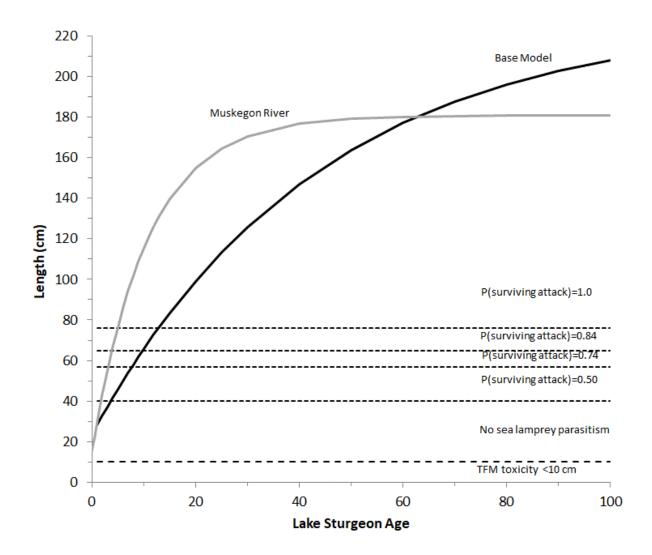


FIGURE 1

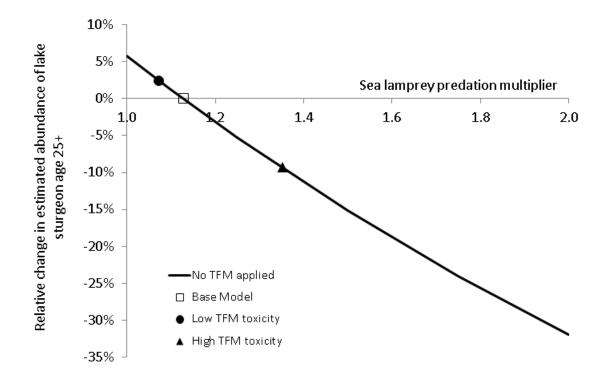


FIGURE 2

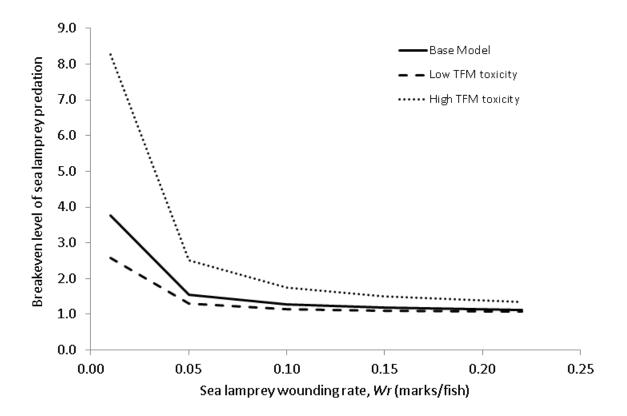


FIGURE 3